

WIREMOLD® Multiplex™ Series Service Fittings

Large Capacity Fittings for Infloor Applications

Wiremold Multiplex Series Service Fittings deliver adaptability throughout the life-cycle of libraries, commercial office spaces, or financial institutions where they are installed. Interchangeable faceplates for power, communication, or A/V can be exchanged as service needs change. Multiplex Series Service Fittings are suitable for both new construction or renovation.

Multiplex Series Service Fittings are designed to be installed on many infloor systems including Walkerduct® Underfloor Duct®, and Walkerduct Pro Series. They can also be installed on other infloor raceway systems. These fittings were developed to handle large capacity single and dual service requirements to the workstation and can also be used to feed multiple workstations. Faceplates allow for partition feeds, plug-in point termination or custom field applications.



MP4 and MP8 Multiplex Service Fittings with power, communication and new A/V faceplates.

FEATURES & BENEFITS

- Two sizes. Provides option for single or dual service to meet capacity requirements per location.
- Brushed aluminum finish. Durable finish ensures that Multiplex Service Fittings retain their good looks after years of service.
- Interchangeable faceplates. The plates can be replaced as service needs change.
- A/V compatibility. Accepts Extron® Electronics and Ortronics® audio/video devices.
- Mounts directly on presets of Walkerduct Pro Series

- **System.** No additional attachment hardware required. Saves time and money.
- Datacom connectivity options. Accepts industry standard and proprietary devices from a wide range of manufacturers to provide a seamless and aesthetically pleasing interface for voice, data, and video applications at the point-of-use.
- cULus Listed to U.S. and Canadian safety standards.



Multiplex Series Service Fittings provide a variety of power, communication and A/V connectivity options.

Multiplex Selection and Ordering

It is easy to design a unique Multiplex Service Fitting. Just follow these steps:

[121mm]

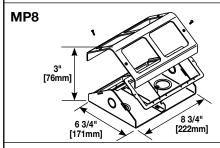
- 1. Determine what fitting will be mounted to (ie: Walkerduct Underfloor Duct, etc).
- 2. Determine size required based on single or dual service needed. For 8-Plex, select appropriate base style.
- 3. Select the required number of power, communication, A/V, or blank faceplates. Select two for 4-Plex and four for 8-Plex.
- 4. Select installation accessories.

That's all! It's so easy!

4-Plex Single and 8-Plex Dual Service Fittings Ordering Information

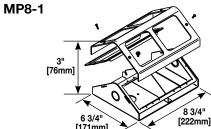
Catalog No./Item Description/Specifications Single service mounting hard Can also be in Has 1/2" and Overall capact 1/4" trade siz

Single service fitting includes housing, base, two mounting frames, and mounting hardware. For use on 2" [51mm] IPS underfloor duct systems. Can also be installed on single preset in Walkerduct Pro Series System. Has 1/2" and 3/4" trade size concentric conduit knockouts on each end. Overall capacity is 55.3 cu. in. [906 cu cm]. Fitting also provides 1" and 1 1/4" trade size concentric knockouts in baseplate.



[171mm]

Dual service fitting includes housing, base, two mounting frames, divider, and mounting hardware. For use on two No. 2 ducts or one No. 2 and one No. 4 duct. On Walkerduct Pro Series the fitting can be installed on any two-duct system. Has 1/2" and 3/4" trade size concentric conduit knockouts on each end. Overall capacity is 104.3 cu. in. [1709 cu cm]. Fitting also provides 1" and 1 1/4" trade size concentric knockouts and one 1" trade size knockout in baseplate.



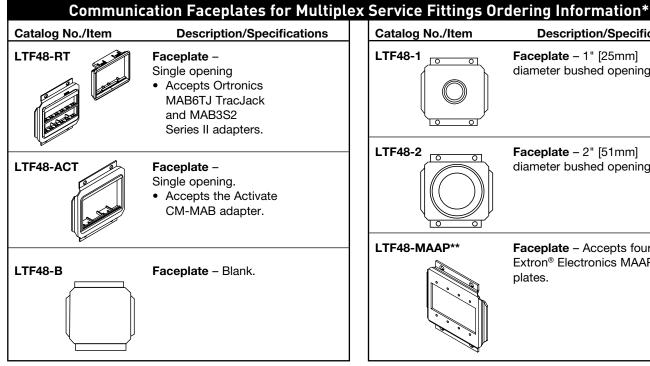
Same as MP8, except mounts on PK and N-R-G Presets, one No. 2, or one No. 4 duct. On Walkerduct Pro Series the fitting can be installed on any two-duct system. Overall capacity is 104.3 cu. in. [1709 cu cm]. Has 1/2" and 3/4" trade size concentric knockouts on each end. Fitting also provides one 1" trade size knockout in baseplate.

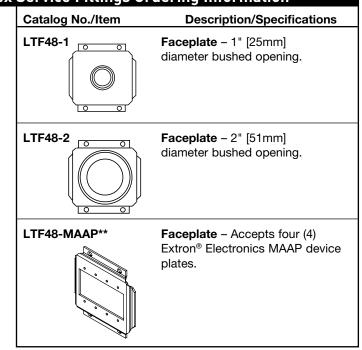
Activation Accessories Ordering Information				
Catalog No./Item	Description/Specifications		Catalog No./Item	Description/Specifications
1124-1	Locking Nipple – For 1" [25mm] IPS insert opening. 1" [25mm] long.		-3/4 [19mm]	Adapter – To change 2" [51mm] IPS preset to 1" [25mm].
1124L-1	Locking Nipple – For 1" [25mm] IPS insert opening. 1 1/2" [38mm] long.		-1 [25mm] -1 1/2 [38mm]	Suffix denotes opening size.
1124F-1	Locking Nipple – For 1" [25mm] IPS opening. 5/8" [15.9mm] long. For use on Flushduct Infloor Raceway.			
			455F-1	Outlet Flange – For 1 5/8" [41mm] diameter opening. For use on Flushduct Infloor Raceway.

Power Faceplates for Multiplex S				
Catalog No./Item		Description/Specifications		
M-DR		Power Faceplate – Single duplex opening.		
M-2DR		Power Faceplate – Dual duplex opening.		
M-GFI		Power Faceplate – Single GFI opening.		

ervice Fittings Ordering Information* Catalog No./Item **Description/Specifications** M-2GFI Power Faceplate -Dual GFI opening. Power Faceplate - Single duplex M-DR/GFI and GFI openings.

All plates include mounting hardware. Plate dimensions are 3.365" [85.5mm] wide, x 2.98" [75.7mm] high, excluding flanges.





All plates include mounting hardware. Plate dimensions are 3.365" [85.5mm] wide, x 2.98" [75.7mm] high, excluding flanges.

^{**} Products are ETL Listed.

NOTES



60 Woodlawn Street West Hartford, CT 06110 Phone: 1.877.BY.LEGRAND (295-3472) www.legrand.us/wiremold

570 Applewood Crescent Vaughan, Ontario L4K 4B4 Phone:905.738.9195

