

CRFB Series[™] **Round Recessed Floor Boxes**

Multi-Service Floor Boxes for Raised & Wood Floors

Wiremold® CRFB Series Floor Box is a round recessed floor box designed to meet the functionality and flexibility requirements of the raised and wood floor markets. CRFB Series Floor Boxes have multiple trade size KOs located on the sides and bottom of the box to feed four separate compartments that can accommodate multiple combinations of power, communication, and audio/video services. The surface style covers are made from cast aluminum and are available in black, brass, nickel, bronze or gray finishes.

CRFB Series Floor Boxes can also be field configured to accommodate power only, communication only, audio visual only, or combinations of all three services. CRFB Series Floor boxes applications include: open office environments, conference rooms, schools, stages, and altars.

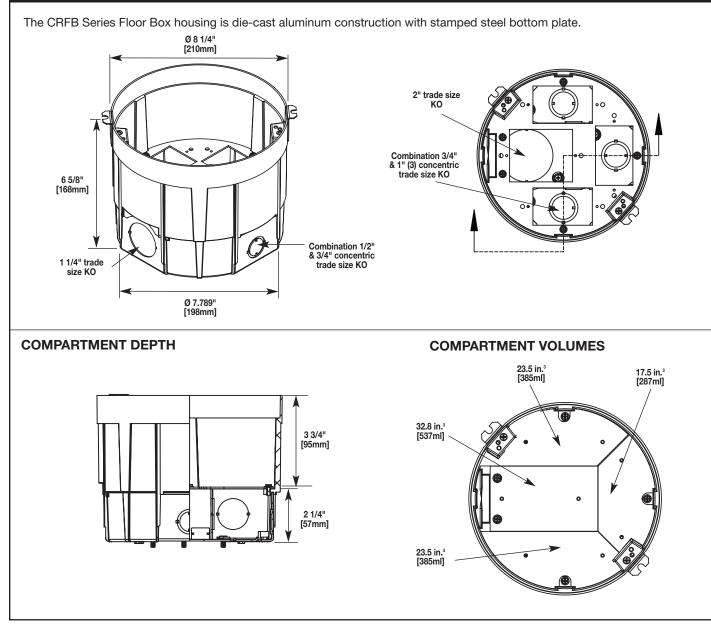



FEATURES & BENEFITS

- Locking tabs help secure box to floor panel. This allows for quick and easy installation.
- Prewired and custom plate options. Prewired units reduce labor costs for field installation. Consult the factory for more information on custom plates or prewired options.
- Large multi-compartment boxes. Provides adequate wiring capacity and easily isolates power and communication services.
- Ease of installation. CRFB Series Floor Boxes are designed to be installed before or after floor coverings have been installed.
- Accepts the Evolution[™] Series Poke-Thru Covers. The CRFB Series Floor Box has been designed to accept the round 8" Evolution Series Poke-Thru Covers, increasing the ability to match aesthetics throughout the building.
- **Configurable.** CRFB Series Floor Boxes can be fieldconfigured or reconfigured to accommodate power only, communication only, audio/video only, or combinations of all three power, communication and audio/video in a single floor box unit.
- Flexible box design. Flexible box design has been improved with a tunnel feature that allows for the two outer compartments to be used for a single service, while the other two compartments are used for different services.
- Range of Conduit sizes. Wide range of knockouts 1/2". 3/4", 1-1/4" and 2" trade size allow for most conduit sizes.
- Meets ADA Accessibility Guidelines. Wide trim flange is designed to meet the ADA Accessibility Guidelines as it pertains to ADA Standard 4.5 which addresses changes in floor and ground surface levels. The poke-thru trim flanges are beveled so the slope is no greater than 1:2 ratio.


- Fits into diffuser openings. CRFB Series Floor Boxes are designed to be installed in a standard round diffuser opening. NOTE: Most raised floor system manufacturers precut their panels to fit round diffusers. NEWL
- Audio/video ready. CRFB Series Floor Boxes have been designed to accept a wide range of audio/video devices from most manufacturers.
- NEW! Compatible with wood floors. CRFB Series Floor Boxes are designed to be used in wood floor applications such as: stages, altars, and balconies.
- Meets Buy American Act. the CRFB Series floor boxes are manufactured in the United States and comply with all BAA (Buy American Act) and NAFTA (North American Free Trade Act) requirements.
- **TopGuard[™] Protection**. Integral design component that prevents water, dirt, and debris from entering power and communication compartments. Meets and exceeds all UL scrub water exclusion requirements for tile and carpet floors.
- **Datacom connectivity options.** Accepts industry standard proprietary devices from a wide range of manufacturers to provide a seamless and aesthetically pleasing interface for voice, data, audio, and video applications at the point-of-use.
- Listed by Underwriters Laboratories Inc. to U.S. and Canadian safety standards for raised floors and wood floors.
- Meets NEC Section 300-22(C). The AC, AF, SAF, and CRFB Series Floor Boxes are suitable for use in air handling spaces and raised floor plenums.

CRFB Series Floor Box Assembly Details






CRFB Series four-compartment configurable box.



New egress design for CRFB Series Floor Box Covers offers larger wire/cable egress with locking feature.

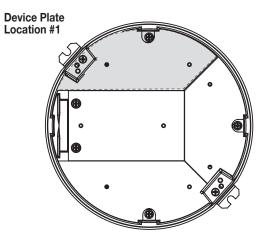


Cables egress from a CRFB Series Floor Box with Evolution Series Poke-Thru Cover.

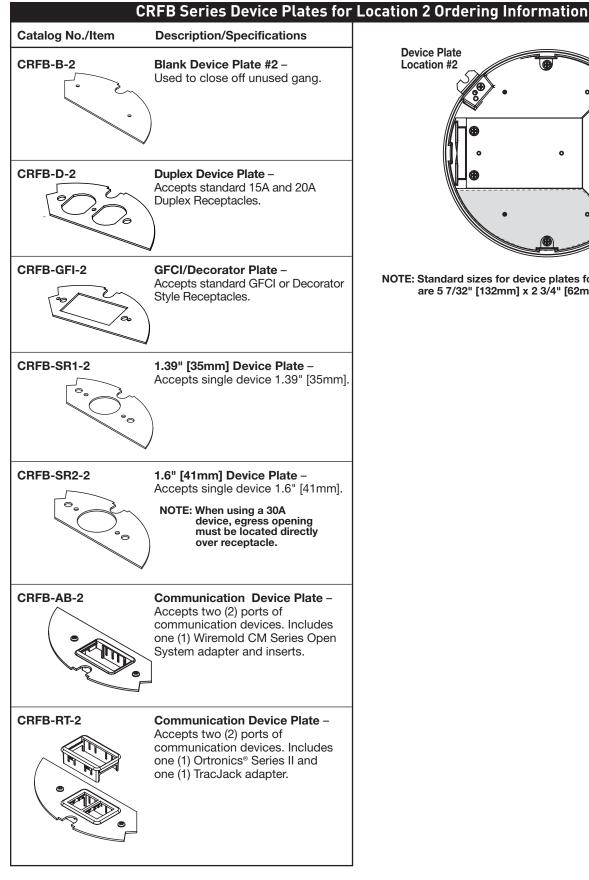
	CRFB Series Floor Bo	x Product Informat	ion
Catalog No./Item	Description/Specifications	Catalog No./Item	Description/Specifications
CRFB4	CRFB Housing – Die-cast aluminum construction with stamped steel bottom plate. Includes 3 duplex receptacle plates, 1 center communication plate and 3 cable pass through grommets for 1" trade size tunnel. NOTE: Floor thickness range (including floor covering) 3/8" - 2" [9.5mm - 51mm].	CRFBBTCBKTR CRFBBTCBSTR CRFBBTCNKTR CRFBBTCBZTR CRFBBTCGYTR	Tamper Resistant Surface Style Cover Assembly – Available in die cast aluminum with a painted black (BK), brass (BS), nickel (NK), bronze (BZ) or gray (GY) finish. No cutouts are provided. Lid has built-in key locking feature for tamper resistance.
CRFBCTCBK CRFBCTCBS CRFBCTCNK CRFBCTCBZ CRFBCTCGY	Surface Style Cover Assembly – Available in die cast aluminum with a painted black (BK), brass (BS), nickel (NK), bronze (BZ) or gray (GY) finish. Insert areas allow for tile or carpet cutouts to match finished floor.		9 3/16" [233mm]
		8CTCGY* 8CTCBK* 8CTCBS* 8CTCBZ* 8CTCNK*	Surface Style Cover Assembly – Die-cast aluminum cover assembly. Cover assembly is available in the following painted finishes: (BK) black, (GY) gray, (NK) nickel, (BS) brass, or (BZ) bronze.
CRFBBTCBK CRFBBTCBS CRFBBTCNK CRFBBTCBZ CRFBBTCGY	Surface Style Cover Assembly – Available in die cast aluminum with a painted black (BK), brass (BS), nickel (NK), bronze (BZ) or gray (GY) finish. No cutouts are provided for floor coverings.	SCTGY* Flush Style Cover Assembly - SCTBK* Die-cast aluminum cover assembly. SCTBS* Cover assembly is available in the following painted finishes: (BK) black, (GY) gray, (NK) nickel, (BS) brass, or (BZ) bronze. Image: Stress of the stress of th	[235mm] Flush Style Cover Assembly – Die-cast aluminum cover assembly. Cover assembly is available in the following painted finishes: (BK) black, (GY) gray, (NK) nickel,
CRFBCTCBKTR CRFBCTCBSTR CRFBCTCNKTR CRFBCTCBZTR CRFBCTCGYTR	Tamper Resistant Surface Style Cover Assembly – Available in die cast aluminum with a painted black (BK), brass (BS), nickel (NK), bronze (BZ) or gray (GY) finish. Lid has built-in key locking feature for tamper resistance. Insert areas allow for tile or carpet cutouts to match finished floor.		
	9 3/16" [233mm]		
CRFB-TUN	Tunnel – Tunnel allows the two outer compartments to be utilized for one service while the center two compartments are utilized for other services.		

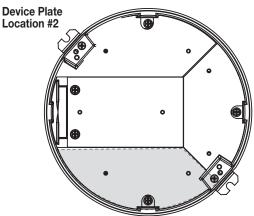
CRFB Series Device Plates for Location 1 Ordering Information

CRFB Series Device Plates for			
Catalog No./Item	Description/Specifications		
CRFB-B-1	Blank Device Plate #1 – Used to close off unused gang.		
CRFB-D-1	Duplex Device Plate – Accepts standard 15A and 20A Duplex Receptacles.		
CRFB-GFI-1	GFCI/Decorator Plate – Accepts standard GFCI or Decorator Style Receptacles.		
CRFB-SR1-1	1.39" [35mm] Device Plate – Accepts single device 1.39" [35mm].		
CRFB-AB-1	Communication Device Plate – Accepts two (2) ports of communication devices. Includes one (1) Wiremold CM Series Open System adapter and inserts.		
CRFB-RT-1	Communication Device Plate – Accepts two (2) ports of communication devices. Includes one (1) Ortronics® Series II and one (1) TracJack adapter.		



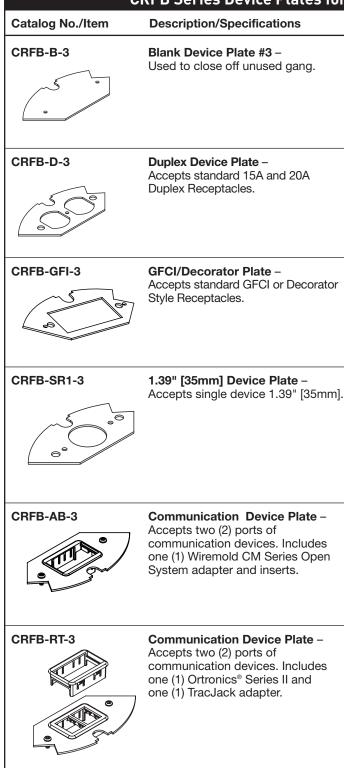
NOTE: Standard sizes for device plates for Plate Location 1 are 6 11/32" [161mm] x 2 3/4" [62mm].

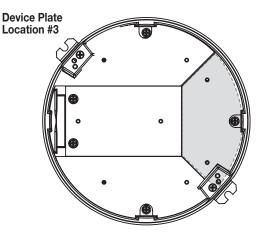




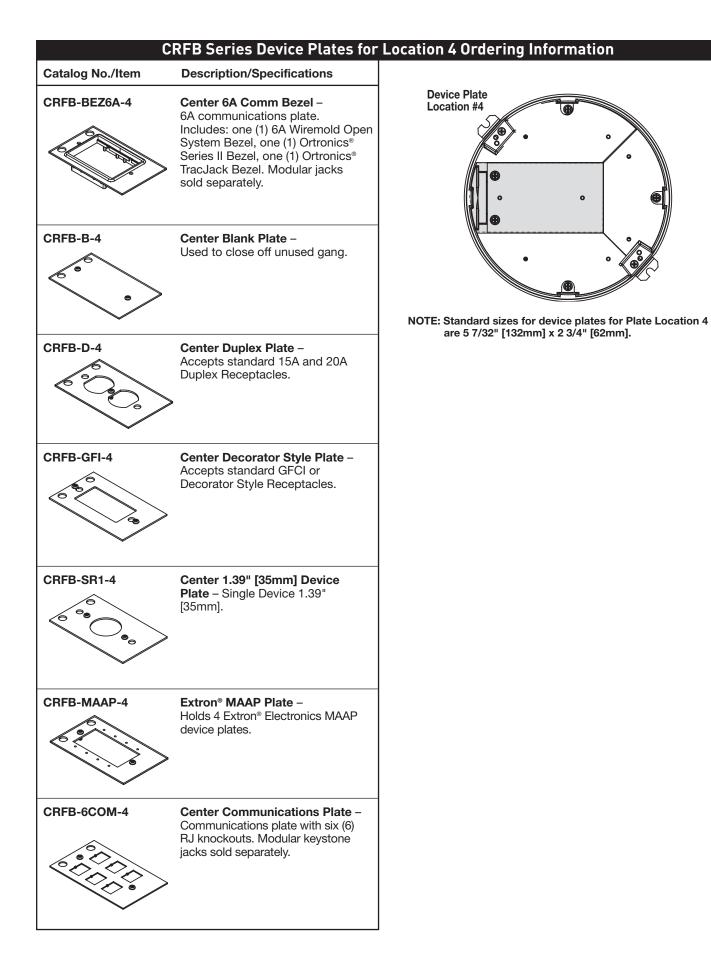
NOTE: Standard sizes for device plates for Plate Location 2 are 5 7/32" [132mm] x 2 3/4" [62mm].

CRFB Series Device Plates for Location 3 Ordering Information





NOTE: Standard sizes for device plates for Plate Location 3 are 5 7/32" [132mm] x 2 3/4" [62mm].



NOTES



WIREMOLD U.S. and International: 60 Woodlawn Street • West Hartford, CT 06110 1-800-621-0049 • FAX 860-232-2062 • Outside U.S. 860-233-6251 Canada: 570 Applewood Crescent • Vaughan, Ontario L4K 4B4 1-800-723-5175 • FAX 905-738-9721

ED1551R2 - Updated October 2010 - For latest specs visit www.legrand.us/wiremold

