

# Wiremold® Aluminum Raceway Systems

# Architectural Aluminum Raceway

AL5200 Series™ Aluminum Raceway is sleek, clean and attractive. Integrated into casework or lab furniture, or installed as baseboard, these raceways can be used to distribute communication and power wiring while maintaining aesthetics. The satin anodized finish is designed for both good looks and easy service. The "hi-tech" appearance makes this raceway an attractive choice for contemporary spaces. This aluminum raceway system also compliments the decor of commercial offices, laboratories, and healthcare facilities.

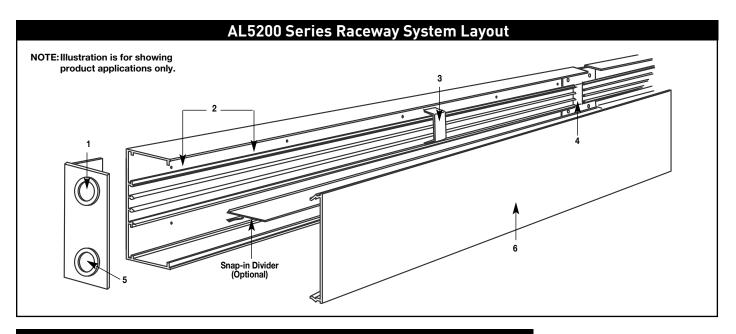


Standard devices installed in aluminum raceway mounted under reagent shelf in medical center lab.

#### FEATURES & BENEFITS

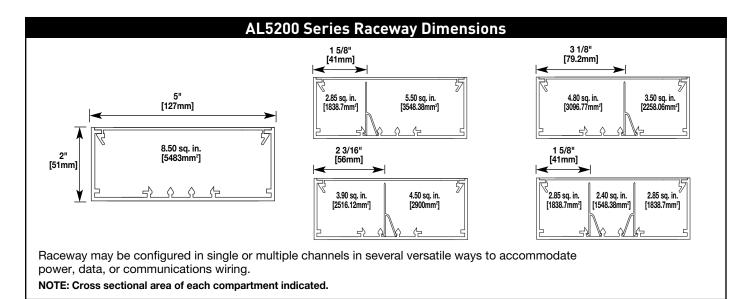
- Attractive, snap-together aluminum. Compliments decor in commercial offices, laboratories, and healthcare facilities. Enables quick and easy circuit modifications or additions.
- Satin anodized finish. Good-looking appearance, resists corrosion and is easy to clean and maintain.
- Field installed divider for multiple wiring channels. (Undivided design also available.) Permits separation of power and voice/data communication wiring or breakout of "clean" power from standard power circuits.
- Numerous raceway channel configurations. Able to accommodate your specific cable capacity requirements.
- Accommodates most standard flush mounted switches and receptacles. Accepts devices up to 30 amperes to meet any job requirement.

- Full line of fittings. Provides a complete installation and interconnection to existing wiring or other raceways.
- Datacom connectivity options. Accepts industry standard and proprietary devices from a wide range of manufacturers to provide a seamless and aesthetically pleasing interface for voice, data, audio, and video applications at the point of use.
- UL5 and ADA compliant. Raceway and fittings meet UL5 specifications and can be installed in conformance with ADA requirements.
- UL and cUL Listed component raceways. File E73943 Guide RJBT, Fittings: File E74343 Guide RJPR. Meets Article 386 of NEC and meets Section 12-600 of CEC.



#### **KEY**

- 1 Provide electrical feed through 1/2" or 3/4" [12.7mm or 19.1mm] KOs in AL5210B2 End Cap.
- 2 Attach base section to mounting surface by drilling 9/32" [7.1mm] holes in the base, and using #8 flathead screws.
- 3 Secure conductors in place with AL5200WC Wire Clip.
- 4 Join additional raceway sections with two AL5201 Couplings.
- 5 Close ends with AL5210B2 Blank End Fittings.
- 6 Snap cover into base to complete installation.



# AL5200 Series Raceway Wire Fill Capacity Charts

AL5200 Series RACEWAY WIRE FILL CAPACITIES FOR POWER										
		NUMBER OF CONDUCTORS (40% FILL) WITHOUT DEVICES								
WIRE SIZE THHN/THWN	O.D. inches [mm]		2.40 in. <sup>2</sup> [1550mm <sup>2</sup> ]	2.85 in.² [1840mm²]	3.50 in.² [2260mm²]	3.90 in. <sup>2</sup> [2520mm <sup>2</sup> ]	4.50 in. <sup>2</sup> [2900mm <sup>2</sup> ]	4.80 in. <sup>2</sup> [3100mm <sup>2</sup> ]	5.50 in.² [3550mm²]	8.50 in. <sup>2</sup> [5480mm <sup>2</sup> ]
14 AWG	0.111	[2.8]	98	117	144	160	185	197	226	350
12 AWG	0.130	[3.3]	72	85	105	117	135	144	165	255
10 AWG	0.164	[4.2]	45	54	66	73	85	90	104	161
8 AWG	0.216	[5.5]	26	31	38	42	49	52	60	92
6 AWG	0.254	[6.5]	18	22	27	30	35	37	43	67
			WITH DUPLEX RECTANGULAR DEVICES 1.59 in.² [1025mm²]							
WIRE SIZE THHN/THWN	O. inches	.D. [mm]		2.85 in.² [1840mm²]	3.50 in. <sup>2</sup> [2260mm <sup>2</sup> ]	3.90 in. <sup>2</sup> [2520mm <sup>2</sup> ]	4.50 in.² [2900mm²]	4.80 in.² [3100mm²]	5.50 in.² [3550mm²]	8.50 in.² [5480mm²]
14 AWG	0.111	[2.8]		54	78	95	120	132	161	284
12 AWG	0.130	[3.3]		39	57	69	87	96	117	207
10 AWG	0.164	[4.2]		24	36	43	55	60	74	130
8 AWG	0.216	[5.5]		14	20	25	31	35	42	75
6 AWG	0.254	[6.5]		10	15	18	22	25	30	54

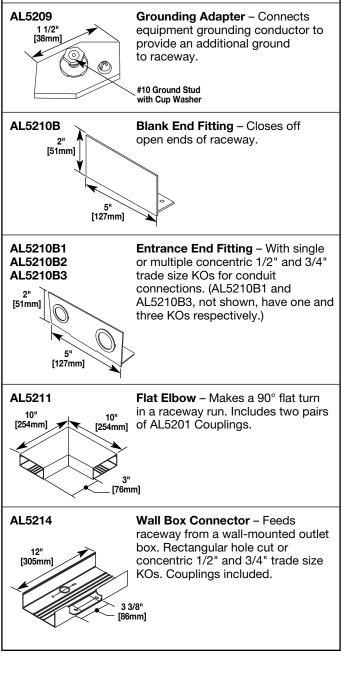
AL5200 Series Raceway Wire Fill Capacities For Communications											
		40% FILL CAPACITY CROSS SECTIONAL AREA									
	CABLE/WIRE SIZE	O.D. (Appro Inches	x. Dia.) [mm]	2.40 in. <sup>2</sup> [1550mm <sup>2</sup> ]	2.85 in. <sup>2</sup> [1840mm <sup>2</sup> ]	3.50 in. <sup>2</sup> [2260mm <sup>2</sup> ]	3.90 in. <sup>2</sup> [2520mm <sup>2</sup> ]	4.50 in. <sup>2</sup> [2900mm <sup>2</sup> ]	4.80 in. <sup>2</sup> [3100mm <sup>2</sup> ]	5.50 in. <sup>2</sup> [3550mm <sup>2</sup> ]	8.50 in. <sup>2</sup> [5480mm <sup>2</sup> ]
UNSHIELDED TWISTED PAIR	4-pair, 24 AWG, Cat 3 4-pair, 24 AWG, Cat 5e 4-pair, 24 AWG, Cat 6 4-pair, 24 AWG, Cat 6a* 25-pair, 24 AWG	0.190 0.210 0.250 0.354 0.410	[4.8] [5.3] [6.3] [9.0] [10.4]	33 27 19 9 7	40 32 23 11 8	49 40 28 14 10	55 45 31 15 11	63 51 36 18 13	67 55 39 19 14	77 63 44 22 16	119 98 69 34 25
COAXIAL	RG6/U	0.270	[6.9]	16	19	24	27	31	33	38	59
FIBER	ZipCord Round 4-Strand Fiber Round 6-Strand Fiber	0.118 x 0.236 0.187 0.256	[3 x 6] [4.8] [6.5]	34 34 18	41 41 22	50 51 27	56 56 30	64 65 34	69 69 37	79 80 42	122 123 66

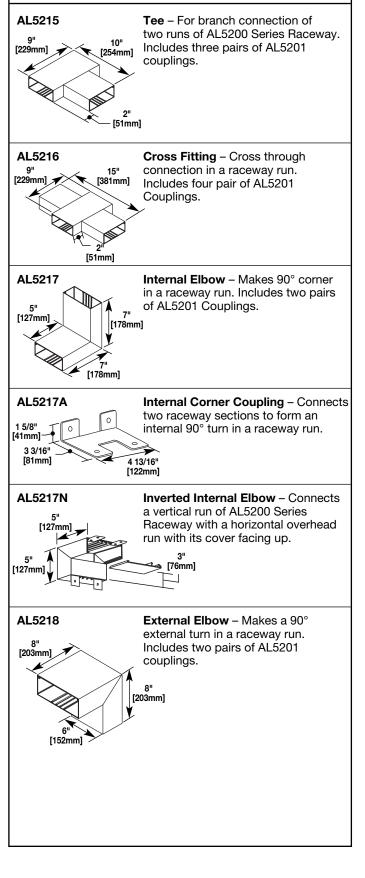
NOTE: For additional information, refer to the Technical Section.

\* Category 6 augmented (6a) cable for 10 gigabit ethernet – max allowed cable diameter per addenda No. 11 ANSI TIA/EIA 568-B.2.

alog No./Item	AL5200 Series Racew Description/Specifications	Catalog No./Item	Description/Specifications
L5200B-5 L5200B-10	Base - Heavy #6063-T5 extruded aluminum, satin anodized finish, .080" [20mm] wall thickness. Base has four ribs for snap-in divider. Packed eight 5' [1.5m] lengths or lour 10' [3m] lengths per carton.	AL5200D-5/ AL5200D-10 1 13/16" [46mm] 1/2" [12.7mm]	Divider – Extruded .050" thick aluminum. Available in eight 5' [1.5m] lengths or four 10' [3m] lengths per carton.
AL5200C-5/ AL5200C-10	Cover – Heavy #6063-T5 extruded aluminum, satin anodized finish, .075" [1.9mm] wall thickness. Packed eight 5' [1.5m] lengths or four 10' [3m] lengths per carton.		Wire Clip – For holding conductors place in long raceway runs. Snaps into grooves in raceway. AL5200WC Full, AL5200WC2 3/4, and AL5200WC3 1/2.

## AL5200 Series Raceway Ordering Information (continued) Catalog No./Item **Description/Specifications** AL5201 Coupling - Set screw couplings. Use two for attaching in-line raceway sections. 9/16 [40mm] AL5206 Cover Clip (Spring Steel) - To cover seam where lengths of cover or base come together. 1 1/2" [38mm] AL5209 **Grounding Adapter - Connects** 1 1/2" equipment grounding conductor to provide an additional ground to raceway. #10 Ground Stud with Cup Washer Blank End Fitting - Closes off **AL5210B** open ends of raceway. [51mm] [127mm] AL5210B1 Entrance End Fitting – With single or multiple concentric 1/2" and 3/4" AL5210B2 AL5210B3 trade size KOs for conduit connections. (AL5210B1 and





**Description/Specifications** 

Catalog No./Item

## AL5200 Raceway Device Plates Ordering Information

#### Catalog No./Item

#### **Description/Specifications**

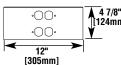
# AL5246-B

Blank Cover - To cover 12"

- [305mm] section of raceway. ↓ [124mm] [305mm]

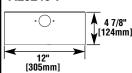


#### AL5246-DD



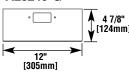
**Double Duplex Cover Plate -**Installs 15A and 20A duplex 124mm receptacles or duplex style Installs 15A and 20A duplex communication devices.

#### AL5246-F



Single Receptacle Device Cover Plate - Installs commercially available straight blade and locking single v[124mm] receptacles with face diameters of 1.56"-1.58" [39mm-39.5mm].

#### AL5246-G



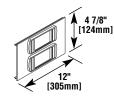
**GFCI Device Cover Plate** – Mounts commercially available GFCI or 4 7/8" surge suppression receptacles.

### AL5256-ACTLPB



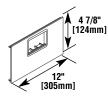
Low Profile Adapter Cover Plate\* -Accepts three (3) Wiremold CM2 Series communication connectivity devices. Includes cover and low profile adapter (6A opening).

#### AL5256-ACT2LP



**Device Cover Plate with Two Low** Profile Adapters\* - Accepts six (6) Wiremold CM2 Series communication connectivity devices. Includes cover and two low profile adapters (6A-openings).

#### AL5256-ACTMAB



**Device Cover Plate with 6A Mini** Adapter\* – Installs communication connectivity devices. Includes cover and 6A mini adapter (6A-opening).

#### Catalog No./Item

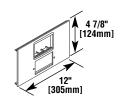


12' [305mm] **Description/Specifications** 

#### AL5256-DACT

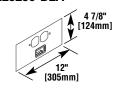
**Duplex & 6A Mini Adapter Cover** Plate\* - For installation requiring a 15A or 20A duplex receptacle and accepts three (3) Wiremold CM2 Series communication connectivity devices. Cover includes 6A mini adapter (6A-opening).

#### AL5256-GACT



**GFCI and 6A Mini Adapter Cover** Plate\* - For installation requiring a GFCI or surge suppression receptacle and accepts three (3) Wiremold CM2 Series communication connectivity devices. Cover includes 6A mini adapter (6A-opening).

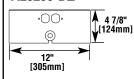
#### AL5256-D2A



#### **Duplex Receptacle & 2A Mini** Adapter Cover Plate\* -

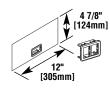
Duplex receptacle cover accepts one (1) Wiremold CM2 Series and 2A mini adapter (2A opening).

#### AL5256-DZ



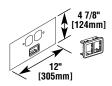
**Duplex Receptacle & Mouse Hole Device Cover Plate** – Grommeted cable access at duplex receptacle location.

#### AL5256-ABRT



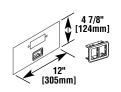
Ortronics® Cover Plate - Accepts only Ortronics® datacom inserts. Supplied with both adapters to accommodate two TracJack devices or one Series II device.

#### AL5256-DABRT



**Duplex & Ortronics® Cover** Plate - Accepts only Ortronics® datacom inserts. Supplied with both adapters to accommodate two TracJack devices or one Series II device.

#### AL5256-GABRT



#### GFCI & Ortronics® Cover Plate -Accepts only Ortronics® datacom

inserts. Supplied with both adapters to accommodate two TracJack devices or one Series II device.

Refer to the Communications Connectivity section of the current version of ED1560 (Legrand/Wiremold Catalog) for information on CM2 Series modules.

#### AL5200 Raceway Device Plates Ordering Information (continued) Catalog No./Item **Description/Specifications** AL5256-G2A **GFCI & 2A Mini Adapter** Cover Plate\* - GFCI sized hole cut 4 7/8" [124mm] accepts one (1) Wiremold CM2 Series and 2A mini adapter (2A opening). 12" [305mm] AL5256-GZ **GFCI & Mouse Hole Device** Cover Plate - Grommeted cable [124mm] opening at GFCI receptacle location. 0 12" [305mm] AL5256-MABRT Ortronics® Cover Plate -Accepts Ortronics® datacom inserts. Supplied with both adapters to 4 7/8" [124mm] accommodate six TracJack devices or three Series II devices. 12" [305mm] AL5256-DMABRT **Duplex & Ortronics® Cover Plate -**Accepts Ortronics® datacom inserts. Supplied with both adapters to 4 7/8" accommodate six TracJack devices or three Series II devices. [305mm] AL5256-GMABRT GFCI & Ortronics® Cover Plate -Accepts Ortronics® datacom inserts. Supplied with both adapters to 4 7/8" [124mm] accommodate six TracJack devices or three Series II devices.

Refer to the Communications Connectivity section of the current version of ED1560 (Legrand/Wiremold Catalog) for information on CM2 Series modules.

12"

# Catalog No./Item

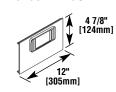
#### **Description/Specifications**

#### AL5256-2A



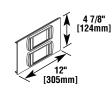
#### 2A Mini Adapter Cover Plate\* -Accepts one (1) Wiremold CM2 Series 2A communication connectivity device. Includes cover and 2A mini adapter (2A opening).

#### AL5256-LPB3S2



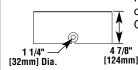
**Ortronics® Low Profile Adapter** Cover Plate - Accepts Ortronics® datacom inserts. Accepts three Series II devices. Low profile adapter included.

#### AL5256-2LPB3S2



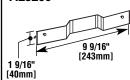
Ortronics® Low Profile Adapter Cover Plate - Accepts Ortronics® datacom inserts. Accepts six Series II devices. Two low profile adapters included.

#### AL5256-Z



Mouse Hole Device Cover Plate -Facilitates exit of voice or data communication cabling. Grommet furnished.

#### AL5260



Offset Divider - Used to allow device offsets and to extend over ribs in the raceway base. Snap fits into base.

# NOTES

## NOTES



#### **Electrical Wiring Systems**

60 Woodlawn Street West Hartford, CT 06110 Phone: 1.877.BY.LEGRAND (295-3472) www.legrand.us

570 Applewood Crescent Vaughan, Ontario L4K 4B4 Phone:905.738.9195 www.legrand.ca

